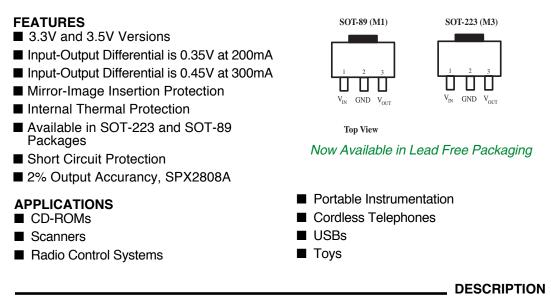
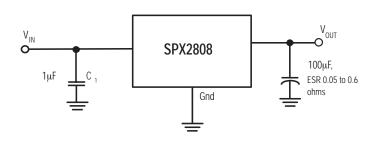


300mA Low Dropout Voltage Regulator



The SPX2808 is a low power, positive voltage regulator. This device is an excellent choice for use in battery-powered applications such as cordless telephones, radio control systems, and portable computers. The SPX2808 features offers very low quiescent currents (0.4mA), and very low drop output voltage (50mV at light load and 450mV at 300mA). The SPX2808 is offered in a 3-pin SOT-223 and SOT-89 package.

TYPICAL APPLICATIONS CIRCUIT



ABSOLUTE MAXIMUM RATINGS

Power Dissipation (note 3)	Internally limited
Lead Temp (soldering, 5 seconds)	
Storage Temperature Range	65°C to +150°C
Input Supply Voltage Range	0.3V to +30V
ESD Rating (note 4)	2kV

RECOMMENDED OPERATING CONSITIONS

Input Supply Voltage Range	. 3.0V to 26V
Operating Junction Temperature Range	40°C to 85°C
SOT-89 Θ	90°C/W
SOT-223	60°C/W

at T.=25°C, unless otherwise specified. (Note 1)

ELECTRICAL CHARACTERISTICS

PARAMETER	CONDITIONS	Min	Тур	Max	Min	Тур	Max	Units
3.3V Version		SP2808A		SP2808				
Quiescent Current (I _Q)	I _{OUT} = 0mA, Except I _{CONT}		100	200		100	200	μΑ
Output Voltage (V _{OUT})	$I_{OUT} = 50$ mA, Except I_{CONT} $V_{IN} = 8$ V, at Output Off	3.24	3.3	3.36	3.20	3.3	3.40	v
Line Regulation	$I_{OUT} = 40 \text{mA},$ 5 $\leq V_{IN} \leq 10 \text{V}$		0.3	0.4		0.3	0.4	%/V
Load Regulation	I _{OUT} = 1mA→60mA I _{OUT} = 1mA→100mA		10 30	40 80		10 30	40 80	mV mV
Dropout Voltage (V _{DROP})	$I_{OUT} = 60mA$ $I_{OUT} = 200mA$ $I_{OUT} = 300mA$		0.2 0.35 0.45	0.3 0.7		0.2 0.35 0.45	0.3 0.7	V V V
Continuous Output Current (I _{OUT})	I_{OUT} when V_{OUT} drops 0.3V from V_O (typ)(Note 3)		400			400		mA
Temperature Coefficient			100			100		ppm/°C
Pulse Output Current	5 ms pulse, 12.5% duty cycle			300			300	mA
3.5V Version								
Quiescent Current (I _Q)	I _{OUT} = 0mA, Except I _{CONT}		100	200		100	200	μA
Output Voltage (V _{OUT})	I_{OUT} = 50mA, Except I_{CONT} V _{IN} = 8V, at Output Off	3.43	3.5	3.57	3.40	3.5	3.60	v
Line Regulation	I _{OUT} = 40mA, 5 ≤ V _{IN} ≤ 10V		0.3	0.4		0.3	0.4	%/V
Load Regulation	I _{OUT} = 1mA→60mA I _{OUT} = 1mA→100mA		10 30	40 80		10 30	40 80	mV mV
Dropout Voltage (V _{DROP})	$I_{OUT} = 60mA$ $I_{OUT} = 200mA$ $I_{OUT} = 300mA$		0.2 0.35 0.45	0.3 0.7		0.2 0.35 0.45	0.3 0.7	V V V
Continuous Output Current (I _{OUT})	I_{OUT} when V_{OUT} drops 0.3V from V_O (typ)(Note 3)		400			400		mA
Temperature Coefficient			100			100		ppm/°C
Pulse Output Current	5 ms pulse, 12.5% duty cycle			300			300	mA

NOTES:

Note 1: When mounted as recommended. Derate 11mW/°C for SOT-89 packages when ambient temperatures are over 25°C.

Note 2: See TYPICAL APPLICATIONS notes to ensure constant junction temperature, low duty cycle pulse testing used.

Note 3: All limits are at 25° C; Boldface limits are over the full operating junction temperature range of -40°C to +85°C. Note 4: The maximum power dissipation is a function of maximum junction temperature, total thermal resistance, and ambient temperature.

Note 5: Human body model, 100pF discharged through $1.5k\Omega$.

• TYPICAL PERFORMANCE CHARACTERISTICS

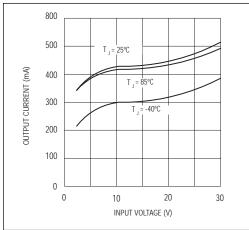


Figure 1. Peak Output Current

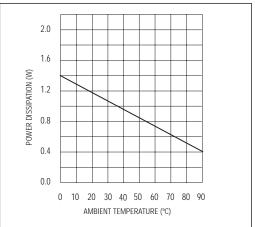


Figure 2. Minimum Power Dissipation (SOT-89)

The SPX2808 requires an output capacitor for device stability. The value required varies greatly depending upon the application circuit and other factors. The high frequency characteristics of electrolytic capacitors depend greatly on the type and also on the manufacturer. Sometimes only bench testing is the only means to determine the proper capacitor type and value. The high quality 100μ F aluminum electrolytic covers all general application circuits, this stability can be obtained with a tantalum electrolytic value of 47μ F.

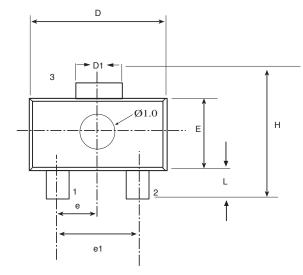
Another critical point of electrolytic characteristics is its performance over temperature. The SPX2808 is designed to operate starting at - 40° C which may not be true in the case of electrolytic. Higher temperatures generally no problem. The electrolytic. type in aluminum will freeze around - 30° C. This could cause an oscillation at output of regulator. At a lower temperature requirement by many applications the capacitor should maintain its performance. So as a result, for an application which regulator

APPLICATION INFORMATION

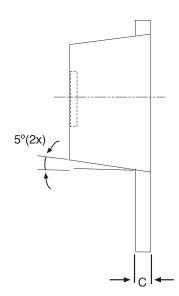
junction temperature does not exceed 25°C, the output capacitor can be reduced by the factor of two over the value needed for the entire temperature range.

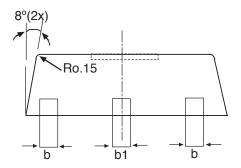
In most applications the SPX2808 is operating at few milliamps. In these applications the output capacitance can be further reduced. For example, when the regulator is running at 10mA output current the output capacitance value is half compared to the same regulator that is running at 100mA. The value decreases with higher output voltages, since the internal loop gain is reduced.

The worst case occurs at the lower temperature and maximum operating currents, the entire circuit and the electrolytic, should be cooled down to the minimum temperature. The minimum of 0.6 volts required at the input of regulator above the output to keep the power dissipation and die heating to its minimum. After the value for the capacitor has been determined for actual use, the value should be doubled.

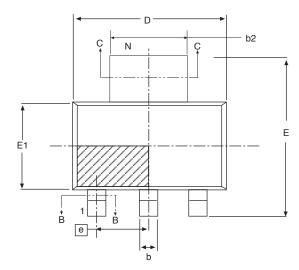


3 PIN SOT-89	Dimensions in (mm)			
	MIN	NOM	MAX	
А	1.40	1.50	1.60	
b	0.36	0.42	0.48	
L	0.80	-	1.20	
b1	0.41	0.47	0.53	
С	0.38	0.40	0.43	
D	4.40	4.50	4.60	
D1	1.40	1.60	1.75	
Н	3.94	-	4.25	
Е	2.40	2.50	2.60	
е	1.45	1.50	1.55	
e1	2.90	3.00	3.10	

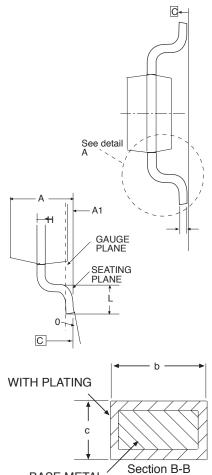




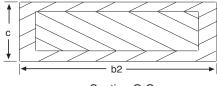
3 PIN SOT-89



3 PIN SOT-223 JEDEC TO-261	Dimensions in (mm)			
(AA) Variation	MIN	NOM	MAX	
А			1.80	
A1	0.02	-	0.10	
A2	1.50	1.60	1.70	
b	0.66	0.76	0.84	
b2	2.90	3.00	3.10	
с	0.23	0.30	0.35	
D	6.30	6.50	6.70	
Е	6.70	7.00	7.30	
E1	3.30	3.50	3.70	
e	2.30 BASIC			
e1	4.60 BASIC			
L	0.75	-	-	
ø	0°	-	10°	



BASE METAL



Section C-C

3 PIN SOT-223

PART NUMBER	ACCURACY	OUTPUT VOLTAGE	PACKAGE
SPX2808AM1-3.3	2%	3.3V	3 lead SOT-89
SPX2808AM1-3.3/TF	7 2%	3.3V	3 lead SOT-89
SPX2808AM1-3.5	2%	3.5V	3 lead SOT-89
SPX2808AM1-3.5/TF	7 2%	3.5V	3 lead SOT-89
SPX2808M1-3.3	3%	3.3V	3 lead SOT-89
SPX2808M1-3.3/TR	3%	3.3V	3 lead SOT-89
SPX2808M1-3.5	3%	3.5V	3 lead SOT-89
SPX2808M1-3.5/TR	3%	3.5V	3 lead SOT-89
SPX2808AM3-3.3	2%	3.3V	3 lead SOT-223
SPX2808AM3-3.3/TF	R 2%	3.3V	3 lead SOT-223
SPX2808AM3-3.5	2%	3.5V	3 lead SOT-223
SPX2808AM3-3.5/TF	R 2%	3.5V	3 lead SOT-223
SPX2808M3-3.3	3%	3.3V	3 lead SOT-223
SPX2808M3-3.3/TR	3%	3.3V	3 lead SOT-223
SPX2808M3-3.5	3%	3.5V	3 lead SOT-223
SPX2808M3-3.5/TR	3%	3.5V	3 lead SOT-223

Available in lead free packaging. To order add "-L" suffix to part number. Example: SPX2808M3-3.5/TR = standard; SPX2808M3-L-3.5/TR = lead free

/TR = Tape and Reel

Pack quantity is 2,500 for SOT-89 and SOT-223.



Sipex Corporation

Headquarters and Sales Office 233 South Hillview Drive Milpitas, CA 95035 TEL: (408) 934-7500 FAX: (408) 935-7600

Sipex Corporation reserves the right to make changes to any products described herein. Sipex does not assume any liability arising out of the application or use of any product or circuit described herein; neither does it convey any license under its patent rights nor the rights of others.